



SALES DESCRIPTION

Compact model for reduced space areas. 2 speed.

FEATURES AND BENEFITS

- ✓ Fully stainless steel jacket.
- ✓ Stainless steel central rack feed system.
- ✓ Process cycles are divided by rubber curtains.
- ✓ Automatic cycle start.

Economy

✓ Energy saving rinse supply switch.

 \checkmark Pressure controller in the rinse section to limit consumption.

- \checkmark Programmed automatic stops if there is no loading.
- \checkmark Stop and freezing of timer when the limit switch actuates.

Cleaning and maintenance

 \checkmark Wide pivoting door allowing access for cleaning or inspection purpose.

- ✓ Detachable arms and dispersers for easier cleaning.
- ✓ Sloped removable stainless steel filters.
- ✓ Easy boiler emptying by loosening a hose.
- \checkmark Failures are easily detected thanks to the warning lights.
- ✓ Easy to repair without moving the machine.

Washing

- \checkmark Stainless steel wash arms and deep-drawn dispersers.
- \checkmark Efficient and durable wash arm dispersers.
- \checkmark Powerful, self-draining vertical wash pump.
- \checkmark Easy to install detergent dosifier intake in washing tank. Rinsing
- \checkmark Stainless steel rinse arms and powerful, stainless steel, deep-drawn dispersers.
- \checkmark Automatic boiler filling with no failure risk for heating elements.
- \checkmark Temperature control with high precision probes.
- \checkmark Visualisation and adjustment of washing and rinsing temperatures in the digital display by pressing a button.
- ✓ Easy to install rinse aid dispenser intake in boiler.





www.sammic.co.uk Food Service Equipment Manufacturer Unit 2, Trevanth Road Troon Industrial Park

Troon Industrial Park LE4 9LS - Leicester uksales@sammic.com Tel.: +44 0116 246 1900



Project	Date
Item	Qty
Approved	



RACK CONVEYOR DISHWASHER SRC-1800

67/100 baskets per hour (up to 1.800 plates/hour)

NARE WASHIN

NOO XC

Specifications

Production

- Production baskets/hour: 100
- ✓ Production plates/hour: 1800

Wash

- ✓ Temperature: 55 ℃ 65 ℃
- √ Wash tank capacity: 80 I
- ✓ Pump: 2 Hp / 1500 W
- ✓ Wash heating element: 7500 W

Rinse

- ✓ Temperature: 80 °C 90 °C
- ✓ Water consumption: 270 l/h
- ✓ Rinse heating element: 18000 W
- ✓ Boiler capacity: 20 l

Drag

✓ Drag motor power: 0.25 Hp / 135 W

V

Loading

✓ Central module total power : 27135 W

External dimensions (WxDxH)

- √ Width: 1180 mm
- ✓ Depth: 829 mm
- ✓ Height: 1430 mm
- Net weight: 200 Kg

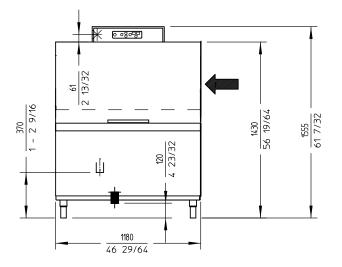
Water Intake: 3/4 "

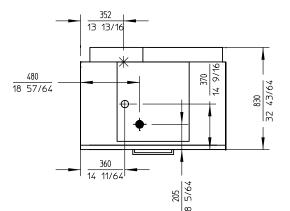
Drain diameter: 1 1/2 "

Noise level (1m.): 71 dB(A)

Optional accessories

- ✓ Drying unit: TS-600
- ✓ Extraction systems: CA/EV/CV
- ✓ Tables





AVAILABLE MODELS

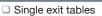
1302400 Dishwasher SRC-1800D 400/50/3N (right hand entry)

1302419 Dishwasher SRC-1800I 400/50/3N (left hand entry)

* Ask for special versions availability

Accessories

- Drying units
- Manual water softeners
- Automatic water softeners
- 500 x 500 mm. baskets
- □ Inserts, supplements & similar
- Loading table for corner situation for rack conveyor dishwashers
- Central sorting tables



- Roller conveyor and corner roller conveyor
- Machined curve
- EV Extraction hood with motor
- CV Extraction hood with steam condensation
- Drying unit for corner situation

